# **ZANEEN**®

## **PIX SURFACE**

### E9C099-

base number

Color	Finish
Temperature	Options

1.To build a product code in our configurator select the specify button on the base model # product page

2. To build a manual product code on this datasheet choose from the options listed below in blue font and add the suffix to the base model #

#### GENERAL

<del></del>	
Series: PIX	
Brand: Platek	
Division: Exterior	
Mounting Type: Surface	
Mounting Location: Wall / Ceiling	
Subcategory: Downlight	

Subcategory: Downlight
PHYSICAL
Shape: Square
Length (mm): 260
Length (in): 10 $\frac{1}{4}$
Width (mm): 260
Width (in): 10 1/4
Height (mm): 40
Height (in): 1 <sup>9</sup> / <sub>16</sub>
Light Distribution: Direct
Weight (kg): 2
Weight (lbs): 4.41
Screws: No visible screws
Diffuser: Painted extra clear glass
Fixture Finish: BLK / WHI / GRY / COR / ANT / BRZ
Fixture Material: Aluminum Die Cast

Fixture Material. Aturnirum Die Cast
ELECTRICAL
Lamp Type: LED
Input Wattage (W): 13.5
Total Output Wattage (W): 8.9
Dimming: Non-Dimmable
Driver Included: No
Driver Location: Remote
Driver Type: Constant Current - Universal
Driver Class: Class 2
Input Voltage (V): 120 - 277
Constant Current (MA): 500
Upon Request: (See components [IP65 or higher enclosures to be supplied by others]) Remote: 0-10Vdc dimming
IED


LLD	
Color Temperature (°K): 3000 / 4000	
Max. Delivered Lumen (lm): 620 / 645	
Nominal Lumen (lm): 875 / 910	
CRI: >80 CRI	
Lamp Life (hrs): 60000	
OPTICAL	

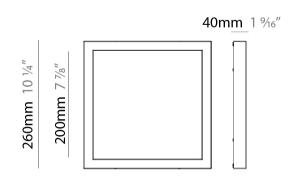
Optic°: Diffused

RATIN	GS	AND	CERTIF	ICATI	ONS

Certified By: Certified for North American Standards	
IP rating: IP65	
IK Rating: IK07	
Bug Rating: B0 U0 G0	
Upon Request: Dark Sky Certification	







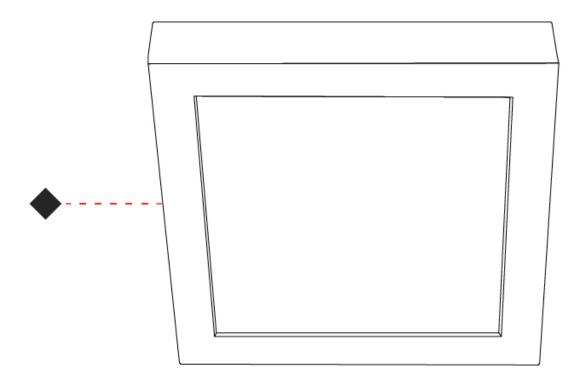




**PIX SURFACE** 

E9C099-

PROJECT		
TYPE		
SPECIFIER		
QUANTITY		
DATE		





# **ZANEEN**®

# **PIX SURFACE**

### E9C101-

base number

Color	Finish
Temperature	Options

1.To build a product code in our configurator select the specify button on the base model # product page

2. To build a manual product code on this datasheet choose from the options listed below in blue font and add the suffix to the base model #

#### GENERAL

Series: PIX	
Brand: Platek	
Division: Exterior	
Mounting Type: Surface	
Mounting Location: Wall / Ceiling	
Subcategory: Downlight	

Mounting Location: Wall / Ceiling Subcategory: Downlight  PHYSICAL  Shape: Square  Length (mm): 400  Length (in): 15 ¾ Width (mm): 400  Width (in): 15 ¾ Height (mm): 40  Height (in): 1 ½  Light Distribution: Direct  Weight (kg): 4.1  Weight (lbs): 9.04  Screws: No visible screws  Diffuser: Painted extra clear glass  Fixture Finish: BLK / WHI / GRY / COR / ANT / BRZ  Fixture Material: Aluminum Die Cast	
PHYSICAL  Shape: Square  Length (mm): 400  Length (in): 15 ¾  Width (mm): 400  Width (in): 15 ¾  Height (mm): 40  Height (in): 1 ¾  Light Distribution: Direct  Weight (kg): 4.1  Weight (lbs): 9.04  Screws: No visible screws  Diffuser: Painted extra clear glass  Fixture Finish: BLK / WHI / GRY / COR / ANT / BRZ	Mounting Location: Wall / Ceiling
Shape: Square  Length (mm): 400  Length (in): $15\frac{3}{4}$ Width (mm): 400  Width (in): $15\frac{3}{4}$ Height (mm): 40  Height (in): $1\frac{5}{16}$ Light Distribution: Direct  Weight (kg): 4.1  Weight (lbs): 9.04  Screws: No visible screws  Diffuser: Painted extra clear glass  Fixture Finish: BLK / WHI / GRY / COR / ANT / BRZ	Subcategory: Downlight
Length (mm): 400 Length (in): 15 $\frac{3}{4}$ Width (mm): 400 Width (in): 15 $\frac{3}{4}$ Height (mm): 40 Height (in): 1 $\frac{3}{4}$ Light Distribution: Direct Weight (kg): 4.1 Weight (lbs): 9.04 Screws: No visible screws Diffuser: Painted extra clear glass Fixture Finish: BLK / WHI / GRY / COR / ANT / BRZ	PHYSICAL
Length (in): 15 $\frac{3}{4}$ Width (mm): 400 Width (in): 15 $\frac{3}{4}$ Height (mm): 40 Height (in): 1 $\frac{3}{4}$ Light Distribution: Direct Weight (kg): 4.1 Weight (lbs): 9.04 Screws: No visible screws Diffuser: Painted extra clear glass Fixture Finish: BLK / WHI / GRY / COR / ANT / BRZ	Shape: Square
Width (mm): 400 Width (in): 15 $\frac{3}{4}$ Height (mm): 40 Height (in): 1 $\frac{9}{4}$ Light Distribution: Direct Weight (kg): 4.1 Weight (lbs): 9.04 Screws: No visible screws Diffuser: Painted extra clear glass Fixture Finish: BLK / WHI / GRY / COR / ANT / BRZ	Length (mm): 400
Width (in): 15 \(^1/4\) Height (mm): 40 Height (in): 1 \(^1/16\) Light Distribution: Direct Weight (kg): 4.1 Weight (lbs): 9.04 Screws: No visible screws Diffuser: Painted extra clear glass Fixture Finish: BLK / WHI / GRY / COR / ANT / BRZ	Length (in): 15 <sup>3</sup> / <sub>4</sub>
Height (mm): 40  Height (in): 1 ${}^{9}\!/_{16}$ Light Distribution: Direct  Weight (kg): 4.1  Weight (lbs): 9.04  Screws: No visible screws  Diffuser: Painted extra clear glass  Fixture Finish: BLK / WHI / GRY / COR / ANT / BRZ	Width (mm): 400
Height (in): 1 % Light Distribution: Direct Weight (kg): 4.1 Weight (lbs): 9.04 Screws: No visible screws Diffuser: Painted extra clear glass Fixture Finish: BLK / WHI / GRY / COR / ANT / BRZ	Width (in): 15 <sup>3</sup> / <sub>4</sub>
Light Distribution: Direct Weight (kg): 4.1 Weight (lbs): 9.04 Screws: No visible screws Diffuser: Painted extra clear glass Fixture Finish: BLK / WHI / GRY / COR / ANT / BRZ	Height (mm): 40
Weight (kg): 4.1 Weight (lbs): 9.04 Screws: No visible screws Diffuser: Painted extra clear glass Fixture Finish: BLK / WHI / GRY / COR / ANT / BRZ	Height (in): $1\frac{9}{16}$
Weight (lbs): 9.04 Screws: No visible screws Diffuser: Painted extra clear glass Fixture Finish: BLK / WHI / GRY / COR / ANT / BRZ	Light Distribution: Direct
Screws: No visible screws Diffuser: Painted extra clear glass Fixture Finish: BLK / WHI / GRY / COR / ANT / BRZ	Weight (kg): 4.1
Diffuser: Painted extra clear glass Fixture Finish: BLK / WHI / GRY / COR / ANT / BRZ	Weight (lbs): 9.04
Fixture Finish: BLK / WHI / GRY / COR / ANT / BRZ	Screws: No visible screws
	Diffuser: Painted extra clear glass
Fixture Material: Aluminum Die Cast	Fixture Finish: BLK / WHI / GRY / COR / ANT / BRZ
	Fixture Material: Aluminum Die Cast

ELECTRICAL
Lamp Type: LED
Input Wattage (W): 24
Total Output Wattage (W): 20
Dimming: Non-Dimmable
Driver Included: Yes
Driver Location: Integrated
Driver Type: Constant Current - Universal
Driver Class: Class 1 and Class 2
Input Voltage (V): 120 - 277
Constant Current (MA): 500
Upon Request: (Not included - see components [IP65 or higher enclosure to be supplied by others]) Remote: 0-10Vdc dimming / Phase dimming 120Vac only


#### LED

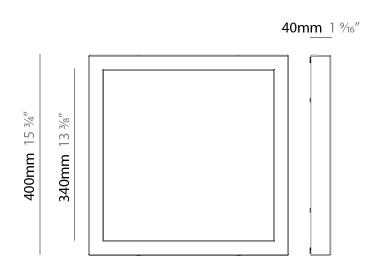
Bug Rating: B1 U0 G1

Upon Request: Dark Sky Certification

Color Temperature (°K): 3000 / 4000
Max. Delivered Lumen (lm): 1400 / 1455
Nominal Lumen (lm): 2230 / 2320
CRI: >80 CRI
Lamp Life (hrs): 60000
OPTICAL
Optic°: Diffused
RATINGS AND CERTIFICATIONS
Certified By: Certified for North American Standards
IP rating: IP65
IK Rating: IK07







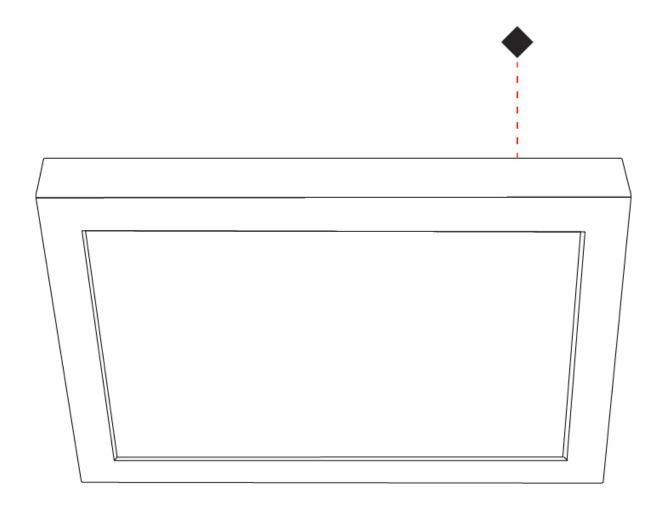




**PIX SURFACE** 

E9C101-

PROJECT		
TYPE		
SPECIFIER		
QUANTITY		
DATE		_







## PIX

PROJECT		
TYPE		
SPECIFIER		
QUANTITY		
DATE		

#### **Fixture Finish**













**Digital:** Not all screens are calibrated the same, and therefore, colors will appear differently between screens. **Physical:** When texture is involved, there will be variations in color, character and tone within a product series and between product families.





PIX

# **LEGEND**

- T	Tues 10	T	A		special LED (upon request) DCP, DCPW tupable
<u></u>	floor-mounted	Ā	pivotable	⊛	special LED (upon request) RGB, RGBW, tunable, gold+, meat+, art+, fashion+
7	wall and ceiling: recessed and surface mounted	C	rotating	0	warm dim / natural dimming LED
1	ceiling-mounted and wall-mounted	Œ	illuminate tilted	0	rechargeable battery powered
$\rightarrow$	wall-mounted	T	color of suspension cable	I New	fixture with natural vivid LED (upon request)
Y	omni-directional light distribution	<b>↓</b>	length of suspension cable	CRI	color rendering index
	direct light distribution		reflector degree selection	<b>℃</b> K	color temperature
	direct/indirect light distribution	s s	super spot	LM	lumen (luminous flux)
Y	indirect light distribution	*	lens	₩)	efficacy (lumens per watt)
	asymmetric light distribution	8	lens pack	UGR	Unified Glare Rating (UGR) range from 5-40
	aura light distribution	0	shine ring	*	marine grade (AISI 316 stainless steel)
R	round wall or ceiling cut-out	0	integrated shine ring with diffuser	3	walk on
Z)	square wall or ceiling cut-out		free individual colors 01-29	<b>9</b>	drive on
4	the supplied jig specifies the cutout dimensions	Ĉ	individual colors: 00 (free of charge), 01-25 (extra charge)	DSC	Dark Sky Compliance
<b>d</b> •,→	minimum distance (meters) lamp - object	•	luminaire part to be colored (F1)	Ġ	Americans with Disabilities Act (less than 4" off the wall located between 27"-84" from floor)
$\hat{\pm}$	recessed depth		luminaire part to be colored (F2)		lamp protected against explosion
1	ceiling thickness in mm		luminaire part to be colored (F3)		blown glass using traditional methods by master glass blower
1	ceiling thickness selection		luminaire part to be colored (F4)	<b>(</b> ⊚)	acoustic material
	dimmable DP (phase), DV (0-10V), DD (dali), DS (step-dim)	•	luminaire part to be colored (F5)		protection class I, protection insulation
- HARICO	included or excluded LED driver/transformer/ control gear	•	color of 3-circuit adaptor		protection class II, protection insulation
४	separately switchable	$\odot$	indirect diffuser	. <b>(11)</b>	ETL Certified to UL and CSA Standards
<b>9</b>	sensor	0	direct diffuser	. (M) .s	UL Certified to UL and CSA Standards
	remote control	<b>®</b>	ball-proof (upon request)	<b>(B</b> )	CSA Certified to UL and CSA Standards
9	available upon request	0	accessory	<b>(Z</b> )	Certified for North American Standards

## **IP RATING**

IP20	protected against ingress of solid bodies greater than 12.5mm (finger)
IP33	protected against ingress of solid bodies greater than 2.5mm protected against sprays of water up to 60 degrees from the vertical (rain)
IP40	protected against ingress of solid bodies greater than 1mm (wire) no protection against the ingress of moisture
IP43	protected against ingress of solid bodies greater than 1mm (wire) protected against sprays of water up to 60 degrees from the vertical (rain)
IP44	protected against ingress of solid bodies greater than 1mm (wire) protected against water splashed from all directions
IP54	protected against limited ingress of dust (wet rooms/covered outdoor areas) protected against water splashed from all directions
IP65	protected against ingress of dust protected against jets of water
IP66	protected against ingress of dust protected against powerful jets of water or heavy seas
IP67	protected against ingress of dust protected against immersion of water between 15cm - 1m for 30 minutes
IP68	protected against ingress of dust protected against immersion of water under pressure for long periods

## **IK RATING**

above the surface)

IK02	above the surface)
IK03	protected against 0.35 joules impact (equivalent to 0.25kg mass dropped from 140mm above the surface)
IK04	protected against 0.5 joules impact (equivalent to 0.25kg mass dropped from 200mm above the surface)
IK05	protected against 0.7 joules impact (equivalent to 0.25kg mass dropped from 280mm above the surface)
IKO6	protected against 1 joules impact (equivalent to 0.25kg mass dropped from 400mm above the surface)
IK07	protected against 2 joules impact (equivalent to 0.5kg mass dropped from 400mm above the surface) $$
IK08	protected against 5 joules impact (equivalent to 1.7kg mass dropped from 300mm above the surface)
IK09	protected against 10 joules impact (equivalent to 5.0kg mass dropped from 200mm above the surface)

protected against 20 joules impact (equivalent to 5.0kg mass dropped from 400mm above the surface)

protected against 0.14 joules impact (equivalent to 0.25kg mass dropped from 56mm

protected against 0.2 joules impact (equivalent to 0.25kg mass dropped from 80mm